

Old Leake's Mastery Curriculum for English—Year 2




Autumn 1 Classic Tales	Autumn 2 Traditional Tales	Spring 1 Our Planet Non-Fiction	Spring 2 History	Summer 1 Poetry	Summer 2 Diversity & Inclusion
Forest explorers	Forest explorers	Around the world in eighty days.	1066 and beyond	Ship wrecked – Voyages of discovery	Ship wrecked – Voyages of discovery

WRITING

Writing to Entertain **Setting Description**



Writing to Entertain Character Description.



Writing to Entertain

Narrative - Writing an alternative ending.



Write to Inform Writing a letter



Writing to inform Writing a letter




Write to Inform Information Text




Writing to Entertain Character description








Write to Inform Instructions



Writing to Entertain

Number poem Narrative Setting description



Writing to Entertain Character description



Write to Inform Diary entry



English: Writing to Entertain and Inform

Key Vocabulary – Features Entertain		
Coordinating conjunctions	Using and to link two main ideas together. They pulled <u>and</u> pulled at the turnip to get it out.	
Exclamation marks	Especially in relation to speech to show emotion: what big eyes you have, grandma!	
Finger spaces between words	Appropriate spacing, depending on size of writing.	
Capital letters and full stops	To mark the beginning and end of sentences. Capital letters for the personal pronoun <i>I</i> and for names, places and days of the week.	

Key Vocabulary – Features Inform		
Coordinating conjunctions	Using and to link two main ideas together. Badgers sleep in the day <u>and</u> look for food at night.	
Question marks	Did you know?	
Finger spaces between words	Appropriate spacing, depending on size of writing.	
Capital letters and full stops	To mark the beginning and end of sentences. Capital letters for the personal pronoun <i>I</i> and for names, places and days of the week.	

Key Knowledge

Text Types

Story

Description

Poetry

Text Features

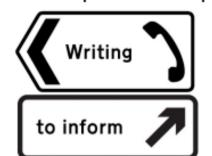
Time sequenced

Other Style Ideas

Focus on oral work first.

Opportunities to read own work aloud.





Key Knowledge

Text Types

Recount

Letter

Instructions

Other Style Ideas

Writing frame to structure ideas in order. May include images .